#### craigs.list.jason@gmail.com | Web History | My Account | Sign out

Google

 Web
 Images
 Video
 News
 Maps
 more »

 collaborative cad environment
 Search
 Advanced Search

 Profesorous

Treferences

New! View and manage your web history

Web Personalized Results 1 - 10 of about 1,090,000 for collaborative cad environment. (0.21 seconds)

# Modelling Multiple Views Of Design Objects In A Collaborative Cad ...

Rosenman, M. A. and Gero J. S.: 1996, Modelling multiple views of design objects in a collaborative CAD environment, CAD (Special Issue on AI in Design), ... citeseer.ist.psu.edu/rosenman96modelling.html - 27k - Cached - Similar pages - Note this

# Application of an Environment for International Collaborative CAD ...

The concept of computer supported **collaborative** work CSCW is achievable. Since the s, the need in developing the CSCW **environment** has been recognised by ... citeseer.ist.psu.edu/50943.html - 17k - Cached - Similar pages - Note this [More results from citeseer.ist.psu.edu]

# [PDF] MODELLING MULTIPLE VIEWS OF DESIGN OBJECTS IN A COLLABORATIVE CAD ...

File Format: PDF/Adobe Acrobat - View as HTML COLLABORATIVE CAD ENVIRONMENT. M. A. ROSENMAN AND J. S. GERO. Key Centre of Design Computing. Department of Architectural and Design Science, University of ... www.arch.usyd.edu.au/~john/publications/1996/96RosenMULTIVIEWS.pdf - Similar pages - Note this

#### Sponsored Links

### Collaborate in CAD

Share, convert, markup & serve CAD files with Trix Systems software. www.trixsystems.com

Corgle Checkout

Cossis a Chestrone

## Autodesk Buzzsaw

Collaborative Project Management to keep your projects on track. www.Autodesk.com/discoverCPM

#### Download Free 3D CAD

Real Parametric Solid Modeling No Time Limit, No Cost, No Joke www.alibre.com

#### Collaboration Software

Choose From the Top 7 Sites About Collaboration Software. Start Here. Software.Best-7Sites.com

## [PDF] Managing complexity in a CAD environment - Change Management and ...

File Format: PDF/Adobe Acrobat

Modeling multiple. views of design objects in a **collaborative CAD**. **environment**. D,. Computer Aided Design, 28(3), p. 12(5), p 513-529, 1997. 193-205,1996. ... ieeexplore.ieee.org/iel5/7608/20753/00960491.pdf - Similar pages - Note this

Welcome to IEEE Xplore 2.0: An object model for collaborative CAD ...

An object model for collaborative CAD environments ... The architecture of the proposed CAD environment allows for the artefact properties to be associated ... ieeexplore ieee org/xpls/abs\_all.jsp?arnumber=1047678 - Similar pages - Note this [More results from ieeexplore ieee.org]

## [PDF] A data management model for collaborative design in a CAD environment

File Format: PDF/Adobe Acrobat

Data Management Mode! for **Collaborative** Design in **CAD Environment**. 67. We now review some of the prototype systems that ... www.springerlink.com/index/M01066211K412220.pdf - Similar pages - Note this

PLM News from SofTech - E-ONE Selects SofTech's ProductCenter ...

E-ONE Selects SofTech's ProductCenter Collaborative PDM On Strength to Support

### Mixed CAD Environment ProductCenter™ Tight Integrations with Pro/Engineer and

www.softech.com/company/news\_article.php?id=34 - 27k - Cached - Similar pages - Note this

#### IngentaConnect Purpose and function in a collaborative CAD environment

Purpose and function in a **collaborative CAD environment**. Authors: Rosenman M.A.; Gero J.S.. Source: Reliability Engineering and System Safety, Volume 64, ... www.ingentaconnect.com/content/els/09518320/1999/0000064/0000002/art00061;jsessionid=3snrftuuqu9i5.alice - Similar pages - Note this

#### [PDF] Advances in collaborative CAD: the-state-of-the art

File Format: PDF/Adobe Acrobat

collaborative CAD environment. Proceedings of CAD'04 conference,. May 24-29,

Pattaya, Thailand, 2004. Jerry Y.H. Fuh received his PhD degree from ...

linkinghub.elsevier.com/retrieve/pii/S0010448504001575 - Similar pages - Note this

#### [PDF] ENOVIA SmarTeam V5R17 - Fact Sheet

File Format: PDF/Adobe Acrobat - View as HTML

In R17, ENOVIA SmarTeam extends **collaboration** in a robust multi-**CAD environment**. with latest certifications, including for viewing, across the leading CADs.

www.3ds.com/fileadmin/V5R17/s517\_factsheet.pdf - Similar pages - Note this

Result Page: 1 2 3 4 5 6 7 8 9 10 Next

Download Google Pack: free essential software for your PC

collaborative cad environment Search

Search within results | Language Tools | Search Tips | Dissatisfied? Help us improve

Google Home - Advertising Programs - Business Solutions - About Google

©2007 Google - Accepts Google Checkout Learn more



Subscribe (Full Service) Register (Limited Service, Free) Login

Search: The ACM Digital Library

cad network "detail drawing"

SEARCH

## THE ACM DIGITAL LIBRARY

Feedback Report a problem Satisfaction survey

Terms used cad network detail drawing

Found 13,258 of 199,986

Sort results by Display

Best 200 shown

results

relevance expanded form

Save results to a Binder Search Tips Open results in a new

Try an Advanced Search Try this search in The ACM Guide

Results 1 - 20 of 200

window

Result page: **1** 2 3 4 5 6 7 8 9 10

Relevance scale 🗆 📟 📰 🖥

Integrating the CAD model with dynamic simulation: simulation data



exchange

Shreekanth Moorthy

December 1999 Proceedings of the 31st conference on Winter simulation: Simulation---a bridge to the future - Volume 1 WSC '99

Publisher: ACM Press

Full text available: pdf(51.25 KB)

Additional Information: full citation, citings, index terms

2 Field studies I: Ordering systems: coordinative practices in architectural





design and planning

Kield Schmidt

November 2003 Proceedings of the 2003 international ACM SIGGROUP

conference on Supporting group work GROUP '03

Publisher: ACM Press

KB)

Full text available: pdf(759.99 Additional Information: full citation, abstract, references, citings,

index terms

In their cooperative effort, architects depend critically on elaborate coordinative practices and artifacts. The paper presents, on the basis of an in-depth study of architectural work, an analysis of these practices and artifacts and shows that they are multilaterally interrelated and form complexes of interrelated practices and artifacts which we have dubbed 'ordering systems'. In doing so, the paper outlines a conceptual framework for investigating and conceiving of such practices.

Keywords: architectural work, classification, common information spaces, coordinative artifacts, indexation

3 Collaborative augmented reality environments: integrating VR, working



materials, and distributed work spaces

Monika Büscher, Michael Christensen, Kaj Grønbæk, Peter Krogh, Preben Mogensen, Dan Shapiro, Peter Ørbæk

September 2000 Proceedings of the third international conference on Collaborative virtual environments CVE '00

Publisher: ACM Press

Full text available: Topology Additional Information: full citation, abstract, references, citings, index terms

In this work, we present a new method for displaying stereo scenes, which speeds up the rendering time of complex geometry. We first discuss a scene splitting strategy, allowing us to partition objects to the distant background or the near foreground. Furthermore, wededuce a computation rule for positioning a cutting plane in the scene.

Keywords: 3D workspace, CSCW, roomware, virtual office/project room, virtual reality, working material

4 Computer aided plant layout design.

F. Ciaffi

September 1975 ACM SIGDA Newsletter, Volume 5 Issue 3

Publisher: ACM Press

Full text available: pdf(16.55

MB)

Additional Information: full citation, abstract, references

Plant layout is of fundamental importance for the arrangement and allocation of internal plant-areas an essential and frequent operation for large industrial installations.

5 Computervision's direction in workstation technology

Guy D. Haas

June 1984 Proceedings of the 21st conference on Design automation DAC '84

Publisher: IEEE Press

Full text available: pdf(324.60 Additional Information: full citation, abstract, index terms

Computervision has developed a new generation of engineering workstations, offering multiple applications and fully integrated with other CAE/CAD/CAM systems. Computervision believes that multi-application integration and world-wide quality service is the key to workstation success in the 80's. This presentation centers on the justification for workstations and explores 6 of the initial workstation application packages, as well as the standard hardware and software system. System integratio ...

6 CADTOOLS: a CAD algorithm development system

Eric Schell, M. Ray Mercer

June 1985 Proceedings of the 22nd ACM/IEEE conference on Design automation DAC '85

Publisher: ACM Press

Full text available: pdf(682.46 Additional Information: full citation, abstract, references, index KB) terms

This paper defines a development system for computer-aided design (CAD) algorithms for combinational logic networks. The principle features of this system include graph-oriented commands and control structures, list handling facilities, and an expandable library of commonly used CAD subprograms. Application programs written using the prototype system, CADTOOLS, include worst case path delay analysis, Sandia Controllability and Observability Analysis (SCOAP) testability measure, and logic si ...

**Keywords**: CAD, software engineering

March 1997 Proceedings of the 1997 European conference on Design a Test EDTC '97  Publisher: IEEE Computer Society Full text available: pdf(142.91  KB) Additional Information: full citation  Publisher Site   An enhanced data model for CAD/CAM database systems  Ying-Kuei Yang June 1988 Proceedings of the 25th ACM/IEEE conference on Design automation DAC '88  Publisher: IEEE Computer Society Press  Full text available: pdf(669.00 Additional Information: full citation, abstract, references, index terms  The record-based conventional data models have been criticized as not p enough to model a complex data domain of CAD/CAM. This paper propos Semantic Network plus Model (SN+M) as a data model for an integrated CAD/CAM database system. The SN+M basically is a model coupling sem network capability developed in artificial Intelligence and relational tabl  FACE core environment: the model and its application in CAE/CAD to development  W. D. Smith, D. Duff, M. Dragomirecky, J. Caldwell, M. Hartman, J. Jasica, M. d'Abreu  June 1989 Proceedings of the 26th ACM/IEEE conference on Design automation DAC '89  Publisher: ACM Press	citings, owerful es a antic
Test EDTC '97  Publisher: IEEE Computer Society Full text available: pdf(142.91  KB) Additional Information: full citation Publisher Site  Additional Information: full citation Publisher Site  Additional Information: full citation Publisher Site  Additional Information: full citation Publisher: IEEE Computer Society Press Full text available: pdf(669.00 Additional Information: full citation, abstract, references, index terms  The record-based conventional data models have been criticized as not penough to model a complex data domain of CAD/CAM. This paper propos Semantic Network plus Model (SN+M) as a data model for an integrated CAD/CAM database system. The SN+M basically is a model coupling seminetwork capability developed in artificial intelligence and relational tablication in CAE/CAD to development W. D. Smith, D. Duff, M. Dragomirecky, J. Caldwell, M. Hartman, J. Jasica, M. d'Abreu June 1989 Proceedings of the 26th ACM/IEEE conference on Design automation DAC '89	citings, owerful es a antic
Additional Information: full citation    Restrict	owerful es a antic
An enhanced data model for CAD/CAM database systems Ying-Kuei Yang June 1988 Proceedings of the 25th ACM/IEEE conference on Design automation DAC '88  Publisher: IEEE Computer Society Press Full text available: pdf(669.00 Additional Information: full citation, abstract, references, index terms  The record-based conventional data models have been criticized as not p enough to model a complex data domain of CAD/CAM. This paper propos Semantic Network plus Model (SN+M) as a data model for an integrated CAD/CAM database system. The SN+M basically is a model coupling sem- network capability developed in artificial intelligence and relational tabl  FACE core environment: the model and its application in CAE/CAD to development W. D. Smith, D. Duff, M. Dragomirecky, J. Caldwell, M. Hartman, J. Jasica, M d'Abreu June 1989 Proceedings of the 26th ACM/IEEE conference on Design automation DAC '89	owerful es a antic
8 An enhanced data model for CAD/CAM database systems Ying-Kuei Yang June 1988 Proceedings of the 25th ACM/IEEE conference on Design automation DAC '88 Publisher: IEEE Computer Society Press Full text available: pdf(669.00 Additional Information: full citation, abstract, references, index terms  The record-based conventional data models have been criticized as not p enough to model a complex data domain of CAD/CAM. This paper propos Semantic Network plus Model (SN+M) as a data model for an integrated CAD/CAM database system. The SN+M basically is a model coupling sem network capability developed in artificial intelligence and relational tabl  9 FACE core environment: the model and its application in CAE/CAD to development W. D. Smith, D. Duff, M. Dragomirecky, J. Caldwell, M. Hartman, J. Jasica, M. d'Abreu June 1989 Proceedings of the 26th ACM/IEEE conference on Design automation DAC '89	owerful es a antic
An enhanced data model for CAD/CAM database systems Ying-Kuei Yang June 1988 Proceedings of the 25th ACM/IEEE conference on Design automation DAC '88  Publisher: IEEE Computer Society Press Full text available: pdf(669.00 Additional Information: full citation, abstract, references, index terms  The record-based conventional data models have been criticized as not p enough to model a complex data domain of CAD/CAM. This paper propos Semantic Network plus Model (SN+M) as a data model for an integrated CAD/CAM database system. The SN+M basically is a model coupling sementwork capability developed in artificial intelligence and relational tabl  FACE core environment: the model and its application in CAE/CAD to development W. D. Smith, D. Duff, M. Dragomirecky, J. Caldwell, M. Hartman, J. Jasica, M. d'Abreu June 1989 Proceedings of the 26th ACM/IEEE conference on Design automation DAC '89	owerful es a antic
Ying-Kuei Yang June 1988 Proceedings of the 25th ACM/IEEE conference on Design automation DAC '88  Publisher: IEEE Computer Society Press Full text available: pdf(669.00 Additional Information: full citation, abstract, references, index terms  The record-based conventional data models have been criticized as not p enough to model a complex data domain of CAD/CAM. This paper propos Semantic Network plus Model (SN+M) as a data model for an integrated CAD/CAM database system. The SN+M basically is a model coupling sementwork capability developed in artificial intelligence and relational tabl  PACE core environment: the model and its application in CAE/CAD to development W. D. Smith, D. Duff, M. Dragomirecky, J. Caldwell, M. Hartman, J. Jasica, M. d'Abreu June 1989 Proceedings of the 26th ACM/IEEE conference on Design automation DAC '89	owerful es a antic
Ying-Kuei Yang June 1988 Proceedings of the 25th ACM/IEEE conference on Design automation DAC '88  Publisher: IEEE Computer Society Press Full text available: pdf(669.00 Additional Information: full citation, abstract, references, index terms  The record-based conventional data models have been criticized as not p enough to model a complex data domain of CAD/CAM. This paper propos Semantic Network plus Model (SN+M) as a data model for an integrated CAD/CAM database system. The SN+M basically is a model coupling sementwork capability developed in artificial intelligence and relational tabl  PACE core environment: the model and its application in CAE/CAD to development W. D. Smith, D. Duff, M. Dragomirecky, J. Caldwell, M. Hartman, J. Jasica, M. d'Abreu June 1989 Proceedings of the 26th ACM/IEEE conference on Design automation DAC '89	owerful es a antic
Ying-Kuei Yang June 1988 Proceedings of the 25th ACM/IEEE conference on Design automation DAC '88  Publisher: IEEE Computer Society Press Full text available: pdf(669.00 Additional Information: full citation, abstract, references, index terms  The record-based conventional data models have been criticized as not p enough to model a complex data domain of CAD/CAM. This paper propos Semantic Network plus Model (SN+M) as a data model for an integrated CAD/CAM database system. The SN+M basically is a model coupling sementwork capability developed in artificial intelligence and relational tabl  PACE core environment: the model and its application in CAE/CAD to development W. D. Smith, D. Duff, M. Dragomirecky, J. Caldwell, M. Hartman, J. Jasica, M. d'Abreu June 1989 Proceedings of the 26th ACM/IEEE conference on Design automation DAC '89	owerful es a antic
Ying-Kuei Yang June 1988 Proceedings of the 25th ACM/IEEE conference on Design automation DAC '88  Publisher: IEEE Computer Society Press Full text available: pdf(669.00 Additional Information: full citation, abstract, references, index terms  The record-based conventional data models have been criticized as not penough to model a complex data domain of CAD/CAM. This paper propos Semantic Network plus Model (SN+M) as a data model for an integrated CAD/CAM database system. The SN+M basically is a model coupling sementwork capability developed in artificial intelligence and relational tabl  PACE core environment: the model and its application in CAE/CAD to development W. D. Smith, D. Duff, M. Dragomirecky, J. Caldwell, M. Hartman, J. Jasica, M. d'Abreu June 1989 Proceedings of the 26th ACM/IEEE conference on Design automation DAC '89	owerful es a antic
automation DAC '88  Publisher: IEEE Computer Society Press Full text available: pdf(669.00 Additional Information: full citation, abstract, references, index terms  The record-based conventional data models have been criticized as not penough to model a complex data domain of CAD/CAM. This paper propos Semantic Network plus Model (SN+M) as a data model for an integrated CAD/CAM database system. The SN+M basically is a model coupling sementwork capability developed in artificial intelligence and relational tabl  FACE core environment: the model and its application in CAE/CAD to development  W. D. Smith, D. Duff, M. Dragomirecky, J. Caldwell, M. Hartman, J. Jasica, M. d'Abreu June 1989 Proceedings of the 26th ACM/IEEE conference on Design automation DAC '89	owerful es a antic
Publisher: IEEE Computer Society Press Full text available: pdf(669.00 Additional Information: full citation, abstract, references, index terms  The record-based conventional data models have been criticized as not p enough to model a complex data domain of CAD/CAM. This paper propos Semantic Network plus Model (SN+M) as a data model for an integrated CAD/CAM database system. The SN+M basically is a model coupling sementwork capability developed in artificial intelligence and relational tabl  PACE core environment: the model and its application in CAE/CAD to development W. D. Smith, D. Duff, M. Dragomirecky, J. Caldwell, M. Hartman, J. Jasica, M. d'Abreu June 1989 Proceedings of the 26th ACM/IEEE conference on Design automation DAC '89	owerful es a antic
Full text available: pdf(669.00 Additional Information: full citation, abstract, references, index terms  The record-based conventional data models have been criticized as not penough to model a complex data domain of CAD/CAM. This paper propos Semantic Network plus Model (SN+M) as a data model for an integrated CAD/CAM database system. The SN+M basically is a model coupling sementwork capability developed in artificial intelligence and relational tabl  FACE core environment: the model and its application in CAE/CAD to development  W. D. Smith, D. Duff, M. Dragomirecky, J. Caldwell, M. Hartman, J. Jasica, M. d'Abreu  June 1989 Proceedings of the 26th ACM/IEEE conference on Design automation DAC '89	owerful es a antic
The record-based conventional data models have been criticized as not p enough to model a complex data domain of CAD/CAM. This paper propos Semantic Network plus Model (SN+M) as a data model for an integrated CAD/CAM database system. The SN+M basically is a model coupling sementwork capability developed in artificial intelligence and relational tabl  9 FACE core environment: the model and its application in CAE/CAD to development W. D. Smith, D. Duff, M. Dragomirecky, J. Caldwell, M. Hartman, J. Jasica, M. d'Abreu June 1989 Proceedings of the 26th ACM/IEEE conference on Design automation DAC '89	owerful es a antic
The record-based conventional data models have been criticized as not p enough to model a complex data domain of CAD/CAM. This paper propos Semantic Network plus Model (SN+M) as a data model for an integrated CAD/CAM database system. The SN+M basically is a model coupling sementwork capability developed in artificial intelligence and relational tabl  9 FACE core environment: the model and its application in CAE/CAD to development W. D. Smith, D. Duff, M. Dragomirecky, J. Caldwell, M. Hartman, J. Jasica, M. d'Abreu June 1989 Proceedings of the 26th ACM/IEEE conference on Design automation DAC '89	es a antic ol
enough to model a complex data domain of CAD/CAM. This paper propos Semantic Network plus Model (SN+M) as a data model for an integrated CAD/CAM database system. The SN+M basically is a model coupling sementwork capability developed in artificial intelligence and relational tabl  9 FACE core environment: the model and its application in CAE/CAD to development W. D. Smith, D. Duff, M. Dragomirecky, J. Caldwell, M. Hartman, J. Jasica, M. d'Abreu June 1989 Proceedings of the 26th ACM/IEEE conference on Design automation DAC '89	es a antic ol
Semantic Network plus Model (SN+M) as a data model for an integrated CAD/CAM database system. The SN+M basically is a model coupling semnetwork capability developed in artificial intelligence and relational tabl  9 FACE core environment: the model and its application in CAE/CAD to development W. D. Smith, D. Duff, M. Dragomirecky, J. Caldwell, M. Hartman, J. Jasica, M. d'Abreu June 1989 Proceedings of the 26th ACM/IEEE conference on Design automation DAC '89	ol
<ul> <li>CAD/CAM database system. The SN+M basically is a model coupling sementwork capability developed in artificial intelligence and relational tabl</li> <li>FACE core environment: the model and its application in CAE/CAD to development</li> <li>W. D. Smith, D. Duff, M. Dragomirecky, J. Caldwell, M. Hartman, J. Jasica, M. d'Abreu</li> <li>June 1989 Proceedings of the 26th ACM/IEEE conference on Design automation DAC '89</li> </ul>	ol 🗀
network capability developed in artificial intelligence and relational tabl  9 FACE core environment: the model and its application in CAE/CAD to development W. D. Smith, D. Duff, M. Dragomirecky, J. Caldwell, M. Hartman, J. Jasica, M. d'Abreu June 1989 Proceedings of the 26th ACM/IEEE conference on Design automation DAC '89	ol $\square$
development  W. D. Smith, D. Duff, M. Dragomirecky, J. Caldwell, M. Hartman, J. Jasica, M. d'Abreu  June 1989 Proceedings of the 26th ACM/IEEE conference on Design automation DAC '89	
development  W. D. Smith, D. Duff, M. Dragomirecky, J. Caldwell, M. Hartman, J. Jasica, M. d'Abreu  June 1989 Proceedings of the 26th ACM/IEEE conference on Design automation DAC '89	
development  W. D. Smith, D. Duff, M. Dragomirecky, J. Caldwell, M. Hartman, J. Jasica, M. d'Abreu  June 1989 Proceedings of the 26th ACM/IEEE conference on Design automation DAC '89	
d'Abreu  June 1989 Proceedings of the 26th ACM/IEEE conference on Design automation DAC '89	l. A.
June 1989 Proceedings of the 26th ACM/IEEE conference on Design automation DAC '89	
automation DAC '89	•
FUDIISHER, ACM F1655	
Full text available: 🔁 pdf(820.59 Additional Information: full citation, abstract, references,	citings,
KB) index terms	
Many aspects of design automation software have similar requirements for	or
representing, manipulating, and storing design information. The recognit	on of
these common requirements in CAD tools, allows the Flexible Architectur	e
Compilation Environment's (FACE) Core Environment to provide a suite o	f high
level tools for the CAD developer. The Core Environment software has be developed using object-oriented software technology, and may be readily	en , adanted
to specific applications. The focus of	adapted
to specific applications. The rocas of the	
10 On the Interaction Between Power-Aware FPGA CAD Algorithms	
Julien Lamoureux, Steven J. E. Wilton	
November 2003 Proceedings of the 2003 IEEE/ACM international confe	erence
on Computer-aided design ICCAD '03	
Publisher: IEEE Computer Society	
Full text available: pdf(178.73 Additional Information: full citation, abstract, citings, ind.	ex terms
<u>KB)</u>	
As Field-Programmable Gate Array (FPGA) power consumptioncontinues	
the many the second process than the supplies the second Committee Alded	to Dosign
increase, lower power FPGA circuitry, architectures, and Computer-Aided (CAD) tools need to be developed. Before designing low-power FPGA circu	Design

(interms of energy dissipation) are to be made and whether thesesavings are cumulative. In this paper, we focus on FPGA CADtools. Specifically, we describe a new power-aware CAD flow forFPGAs that w ...

11 Practical experiences: System-level modeling of a network switch SoC



JoAnn M. Paul, Christopher P. Andrews, Andrew S. Cassidy, Donald E. Thomas
October 2002 Proceedings of the 15th international symposium on System
Synthesis ISSS '02

**Publisher:** ACM Press

Full text available: pdf(176.76 Additional Information: full citation, abstract, references, index terms

We present the modeling of the high-level design of a next generation network switch from the perspective of a Computer-Aided Design (CAD) team within the larger context of a design team consisting of an experienced network switch designer and an experienced VLSI hardware designer. After facilitating the design process, the CAD team observed how designers approach high-level designs, beyond RTL. We motivate the need for CAD support that allows designers to effectively manipulate what we refer to ...

**Keywords**: computer-aided design, memory visualization level design, network switch, performance modeling, system modeling

12 A study of the applicability of hopfield decision neural nets to VLSI CAD





June 1989 Proceedings of the 26th ACM/IEEE conference on Design automation DAC '89

Publisher: ACM Press

Full text available: pdf(778.73 Additional Information: full citation, abstract, references, citings, index terms

Hopfield decision neural nets have been claimed to be good for solving a class of optimization problems such as the traveling salesman's problem. A study was undertaken to determine if these techniques were applicable to the many optimization problems that occur in VLSI circuit design and layout. Module placement was chosen as a representative problem. It was observed that the convergence process closely resembles that of greedy hill climbing algorithms. Apart from the known problems of lon ...

13 Recent results in VLSI CAD at MIT

Richard E. Zippel, Paul Penfield, Lance A. Glasser, Charles E. Leiserson, John L. Wyatt, F. Thomson Leighton, Jonathan Allen

November 1986 Proceedings of 1986 ACM Fall joint computer conference ACM '86

**Publisher:** IEEE Computer Society Press

Full text available: pdf(880.95 KB)

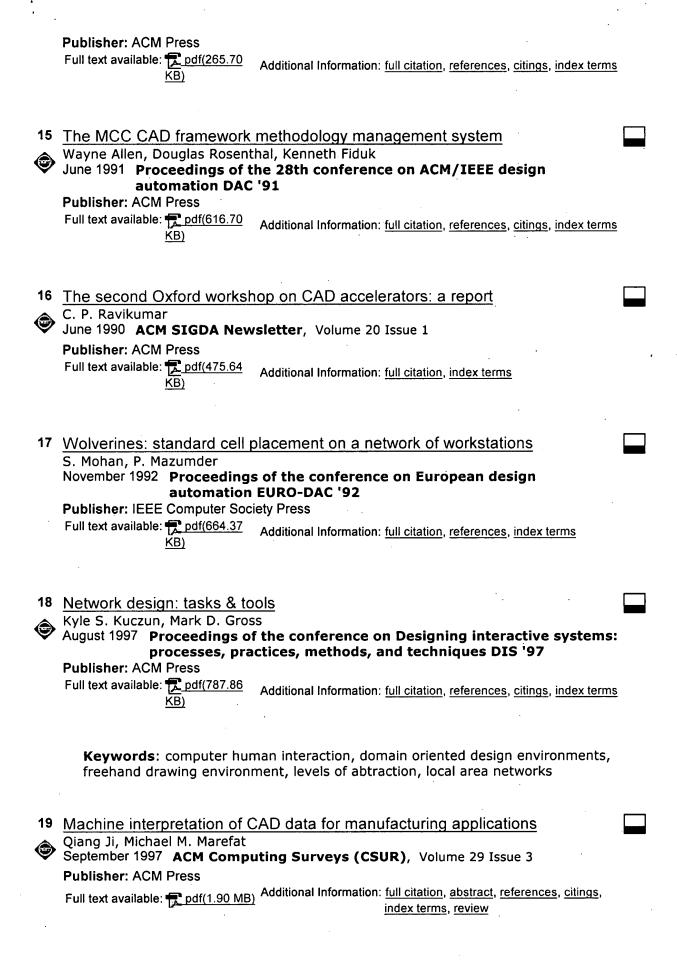
Additional Information: full citation, references, index terms

14 CAD methodology for the design of UltraSPARC-I microprocessor at Sun

Microsystems Inc.

A. Cao, A. Adalal, J. Bauman, P. Dedood, P. Donehue, P. Delisle, M. Dell'OcaKhouja, T. Doan, M. Doreswamy, P. Ferolito

January 1995 Proceedings of the 32nd ACM/IEEE conference on Design automation DAC '95



Machine interpretation of the shape of a component for CAD databases is an important problem in CAD/CAM, computer vision, and intelligent manufacturing. It can be used in CAD/CAM for evaluation of designs, in computer vision for machine recognition and machine inspection of objects, and in intelligent manufacturing for automating and integrating the link between design and manufacturing. This topic has been an active area of research since the late '70s, and a significant number of computat ...

**Keywords**: artificial intelligence, automated process planning, computer-aided design, computer-integrated manufacturing, feature recognition, flexible automation

20 Efficient modeling of switch-level networks containing undetermined logic node states

Peter Dahlgren, Peter Liden

November 1993 Proceedings of the 1993 IEEE/ACM international conference

on Computer-aided design ICCAD '93

Publisher: IEEE Computer Society Press

Full text available; R pdf(776.48 KB)

Additional Information: full citation, references, citings

Results 1 - 20 of 200

Result page: 1 2 3 4 5 6 7 8 9 10

The ACM Portal is published by the Association for Computing Machinery. Copyright @ 2007 ACM, Inc. Terms of Usage Privacy Policy Code of Ethics Contact Us

Useful downloads: Adobe Acrobat QuickTime Windows Media Player



Subscribe (Full Service) Register (Limited Service, Free) Login

Search: The ACM Digital Library The Guide cad "detail drawing"

SEARCH

## THE ACM DIGITAL LIBRARY

Feedback Report a problem Satisfaction survey

#### Terms used cad detail drawing

Found 26,848 of 199,986

Sort results by relevance

Display results expanded form

Save results to a Binder

Search Tips

Open results in a new

window

Try an <u>Advanced Search</u>
Try this search in <u>The ACM Guide</u>

Results 1 - 20 of 200

Result page: 1 2 3 4 5 6 7 8 9 10 n

Relevance scale 🔲 📟 🖼 🕻

Best 200 shown

Field studies I: Ordering systems: coordinative practices in architectural





design and planning

Kjeld Schmidt

November 2003 Proceedings of the 2003 international ACM SIGGROUP conference on Supporting group work GROUP '03

Publisher: ACM Press

Full text available: pdf(759.99 Additional Information: full citation, abstract, references, citings, index terms

In their cooperative effort, architects depend critically on elaborate coordinative practices and artifacts. The paper presents, on the basis of an in-depth study of architectural work, an analysis of these practices and artifacts and shows that they are multilaterally interrelated and form complexes of interrelated practices and artifacts which we have dubbed 'ordering systems'. In doing so, the paper outlines a conceptual framework for investigating and conceiving of such practices.

**Keywords**: architectural work, classification, common information spaces, coordinative artifacts, indexation

2 View changes in augmented reality computer-aided-drawing



Do Hyoung Shin, Phillip S. Dunston, Xiangyu Wang

January 2005 ACM Transactions on Applied Perception (TAP), Volume 2 Issue 1

**Publisher: ACM Press** 

Full text available: pdf(1.90 MB) Additional Information: full citation, abstract, references, index terms, review

A prototype augmented reality computer-aided-drawing (AR CAD) prototype aimed at supporting a design detailing and review process has been developed. Utilizing head-mounted displays, AR CAD supports users in manipulating design models with two possible view change mechanisms---observer movement around the virtual object (model) or rotation of the virtual object. Previous studies in scene recognition across views of real objects yielded performances that were better under observer movement condit ...

**Keywords**: Spatial cognition, augmented reality

3 Exploring the unrealized potential of computer-aided drafting





Suresh K. Bhavnani, Bonnie E. John

April 1996 Proceedings of the SIGCHI conference on Human factors in computing systems: common ground CHI '96

Publisher: ACM Press

Full text available: T pdf(1.25 MB)

html(38.62

Additional Information: full citation, references, citings, index terms

KB)

**Keywords**: CAD, learning, task decomposition

The strategic use of CAD: an empirically inspired, theory-based course

Suresh K. Bhavnani, Bonnie E. John, Ulrich Flemming

May 1999 Proceedings of the SIGCHI conference on Human factors in computing systems: the CHI is the limit CHI '99

Publisher: ACM Press

KB) index terms

The inefficient use of complex computer systems has been widely reported. These studies show the persistence of inefficient methods despite many years of experience and formal training. To counteract this phenomenon, we present the design of a new course, called the Strategic Use of CAD. The course aims at teaching students efficient strategies to use a computer-aided drafting system through a two-pronged approach. Learning to See teaches students to recognize opportunities to use eff ...

**Keywords**: CAD, GOMS, efficiency, learning, strategy, training

5 PROOF animation: better animation for your simulation

Nancy J. Earle, James O. Henriksen

December 1993 Proceedings of the 25th conference on Winter simulation WSC '93

Publisher: ACM Press

Full text available: pdf(718.97

KB)

Additional Information: full citation, references, citings

6 Integrating the CAD model with dynamic simulation: simulation data



exchange

Shreekanth Moorthy

December 1999 Proceedings of the 31st conference on Winter simulation:

Simulation---a bridge to the future - Volume 1 WSC '99

**Publisher: ACM Press** 

Full text available: pdf(51.25

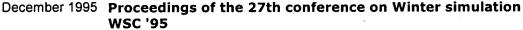
KB)

Additional Information: full citation, citings, index terms

## 7 The power and performance of proof animation



Nancy J. Earle, James O. Henriksen



Publisher: ACM Press, IEEE Computer Society

Full text available: pdf(846.29 Additional Information: full citation, abstract, references, citings, index terms

The Proof Animation 2.1 product family provides our customers with the tools for animating a vast array of applications. There is a version of Proof Animation to meet any need, from small and mid-sized projects to large scale applications. This product family runs on readily available, inexpensive PC hardware without the need for special hardware. Proof Animation is ASCII file-driven and features a general purpose design. Its vector-based geometry provides a large animation canvas with the abili ...

### 8 The power and performance of Proof Animation



James O. Henriksen

December 1997 Proceedings of the 29th conference on Winter simulation WSC '97

Publisher: ACM Press, IEEE Computer Society

Full text available: pdf(804.54 KB) Additional Information: full citation, references, citings, index terms

### 9 The power and performance of Proof Animation



James O. Henriksen

November 1996 Proceedings of the 28th conference on Winter simulation WSC '96

Publisher: ACM Press, IEEE Computer Society

Full text available: pdf(816.39 KB) Additional Information: full citation, abstract, references, citings

The Proof Animation/supTM/ 3.x product family provides tools for animating a vast array of applications. There are versions of Proof Animation to meet any need, from small and mid-sized projects to large scale applications. The Proof product family runs on readily available, inexpensive PC hardware. Proof is ASCII-file-driven and features a general-purpose design. Its vector-based geometry provides a large animation canvas with the ability to zoom in or out while maintaining crisp, clear images. ...

## 10 An observational study of how objects support engineering design thinking



and communication: implications for the design of tangible media

Margot Brereton, Ben McGarry

April 2000 Proceedings of the SIGCHI conference on Human factors in computing systems CHI '00

Publisher: ACM Press

Full text available: pdf(841.76 Additional Information: full citation, abstract, references, citings, index terms

There has been an increasing interest in objects within the HCI field particularly with a view to designing tangible interfaces. However, little is known about how people make sense of objects and how objects support thinking. This paper presents a study of groups of engineers using physical objects to prototype designs, and articulates the roles that physical objects play in supporting their design thinking and communications. The study finds that design thinking is



heavily dependent upon ph ...

**Keywords**: augmented reality, cognitive models, design thinking, interaction design, tangible media, user models

### 11 Windows-based animation with PROOF

James O. Henriksen

December 1998 Proceedings of the 30th conference on Winter simulation WSC '98

**Publisher: IEEE Computer Society Press** 

Full text available: pdf(69.11 KB)

Additional Information: full citation, references, citings, index terms

12 Network design: tasks & tools

Kyle S. Kuczun, Mark D. Gross

August 1997 Proceedings of the conference on Designing interactive systems: processes, practices, methods, and techniques DIS '97

**Publisher: ACM Press** 

Full text available: Tpdf(787.86

KB)

Additional Information: <u>full citation</u>, <u>references</u>, <u>citings</u>, <u>index terms</u>

**Keywords**: computer human interaction, domain oriented design environments, freehand drawing environment, levels of abtraction, local area networks

## 13 Software/modelware tutorials I: Adding animation to a simulation using

Proof™

James O. Henriksen

December 2000 Proceedings of the 32nd conference on Winter simulation WSC '00

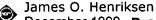
Publisher: Society for Computer Simulation International

Full text available: pdf(236.31 KB)

Additional Information: <u>full citation</u>, <u>abstract</u>, <u>references</u>, <u>citings</u>

Proof Animation™ is a family of products for adding animation to discrete event simulations. Proof is available in a variety of versions, including an inexpensive, student version, mid-size and unlimited-size commercial versions, a run-time version, and a royalty-free, redistributable demo viewer. Proof is an ASCII-stream-driven, general-purpose animation system which runs on readily available PC hardware. Its vector-based geometry provides a large animation canvas and the ability to zoom ...

14 General-purpose concurrent and post-processed animation with Proof



December 1999 Proceedings of the 31st conference on Winter simulation: Simulation---a bridge to the future - Volume 1 WSC '99

Publisher: ACM Press

Full text available: pdf(76.77 KB)

Additional Information: full citation, references, citings, index terms

4/24/07 11:11 AM

## 15 Two-Handed Interaction: Creating principal 3D curves with digital tape





drawing

Tovi Grossman, Ravin Balakrishnan, Gordon Kurtenbach, George Fitzmaurice, Azam Khan, Bill Buxton

April 2002 Proceedings of the SIGCHI conference on Human factors in computing systems: Changing our world, changing ourselves CHI '02

Publisher: ACM Press

Full text available: pdf(943.56 Additional Information: full citation, abstract, references, citings, index terms

Previous systems have explored the challenges of designing an interface for automotive styling which combine the metaphor of 2D drawing using physical tape with the simultaneous creation and management of a corresponding virtual 3D model. These systems have been limited to only 2D planar curves while typically the principal characteristic curves of an automotive design are three dimensional and non-planar. We present a system which addresses this limitation. Our system allows a designer to const ...

**Keywords**: 3D modeling, interaction techniques, large scale displays, tape drawing, two-handed interaction

### 16 Modeling of chain conveyors and their equipment interfaces





Ali K. Gunal, Edward J. Williams, Shigeru Sadakane

November 1996 Proceedings of the 28th conference on Winter simulation WSC '96

Publisher: ACM Press, IEEE Computer Society

Full text available: pdf(829.77 KB) Additional Information: full citation, abstract, references, citings

Chain conveyors are a specific type of conveyor often used in a variety of manufacturing and production applications, such as body and paint shops. These conveyors must typically interface with other types of conveyors such as cross-transfer conveyors, and also with other material-handling equipment such as lift tables and hold tables. Micromodeling of chain conveyors and their equipment interfaces requires close attention to numerous details. These details include not only static and operationa ...

## 17 GPSS/PC graphics and animation



Springer W. Cox

December 1988 Proceedings of the 20th conference on Winter simulation WSC '88

Publisher: ACM Press

Full text available: pdf(738.10 KB) Additional Information: full citation, abstract, citings, index terms

GPSS/PC is a popular implementation of the discrete event simulation language GPSS, the General Purpose Simulation System. GPSS/PC has interactive graphics and animation tightly integrated into its simulation environment. Its graphics windows allow viewing and manipulation of the simulation via an optional pointing device, and assertion of all simulation primitives. All windows are online, providing for a visualization of model dynamics, and one of the windows allows animations of the simul ...

## 18 Delegation and circumvention: two faces of efficiency



Suresh K. Bhavnani, Bonnie E. John

# January 1998 Proceedings of the SIGCHI conference on Human factors in computing systems CHI '98

Publisher: ACM Press/Addison-Wesley Publishing Co.

Full text available: 🔁 pdf(1.22 MB) Additional Information: full citation, references, citings, index terms

**Keywords**: CAD, GOMS, efficiency, productivity, strategies

19 Proof animation: reaching new heights in animation

Nancy J. Earle, James O. Henriksen

December 1994 Proceedings of the 26th conference on Winter simulation WSC '94

Publisher: Society for Computer Simulation International

Full text available: pdf(826.02 KB)

Additional Information: full citation, references, citings, index terms

20 Construction engineering and project management: Construction engineering and project management I: building a virtual shop model for steel fabrication

Lingguang Song, Simaan M. AbouRizk

December 2003 **Proceedings of the 35th conference on Winter simulation: driving innovation WSC '03** 

Publisher: Winter Simulation Conference

Full text available: pdf(487.44 Additional Information: full citation, abstract, references

Steel fabrication is a complex process, which encompasses product uniqueness, a high product mix, and a number of activities involving a variety of equipment and labor disciplines. The steel fabrication industry needs advanced tools and techniques in order to estimate, plan, and control fabrication shops. This paper proposes a system for building virtual fabrication shop models capable of estimating, scheduling, and analyze production. The system defines conceptual models for product, process ...

Results 1 - 20 of 200 Result page: **1** <u>2</u> <u>3</u> <u>4</u> <u>5</u> <u>6</u> <u>7</u> <u>8</u> <u>9</u> <u>10</u> <u>next</u>

The ACM Portal is published by the Association for Computing Machinery. Copyright © 2007 ACM, Inc.

Terms of Usage Privacy Policy Code of Ethics Contact Us

Useful downloads: Adobe Acrobat QuickTime Windows Media Player Real Player

## **EAST Search History**

Ref #	Hits	Search Query	DBs	Default Operator	Plurals	Time Stamp
L1	284	(fiber adj optic adj network) and @pd<="19980101"	US-PGPUB; USPAT; EPO; JPO; DERWENT; IBM_TDB	OR	OFF	2007/04/24 13:16
L2	186	(fiber adj optic adj network) and @pd<="19960101"	US-PGPUB; USPAT; EPO; JPO; DERWENT; IBM_TDB	OR	OFF	2007/04/24 13:16
L3	125	(fiber adj optic adj network) and @pd<="19940101"	US-PGPUB; USPAT; EPO; JPO; DERWENT; IBM_TDB	OR	OFF	2007/04/24 13:16
L4	77	(fiber adj optic adj network) and @pd<="19920101"	US-PGPUB; USPAT; EPO; JPO; DERWENT; IBM_TDB	OR	OFF	2007/04/24 13:16
L5	45	(fiber adj optic adj network) and @pd<="19900101"	US-PGPUB; USPAT; EPO; JPO; DERWENT; IBM_TDB	OR	OFF	2007/04/24 13:16
S7	13	"703".clas. and rappaport.in.	US-PGPUB; USPAT; EPO; JPO; DERWENT; IBM_TDB	OR	OFF	2007/04/23 15:20
S11 8	2	"6499006".pn.	US-PGPUB; USPAT; EPO; JPO; DERWENT; IBM_TDB	OR	OFF	2007/04/23 11:48
S11 9	8	(network same cad) and (detail adj (drawing window view))	US-PGPUB; USPAT; EPO; JPO; DERWENT; IBM_TDB	OR	OFF	2007/04/23 11:59
S12 0	70	("detail drawing") and (communications with network)	US-PGPUB; USPAT; EPO; JPO; DERWENT; IBM_TDB	OR	OFF	2007/04/23 11:59

## **EAST Search History**

S12 1	1	S120 and "703".clas.	US-PGPUB; USPAT; EPO; JPO; DERWENT; IBM_TDB	OR	OFF	2007/04/23 12:15
S12 2	412	(communications adj network) same (deployment)	US-PGPUB; USPAT; EPO; JPO; DERWENT; IBM_TDB	OR	OFF	2007/04/23 12:15
S12 3	1088	(communications adj network) same (deploy\$5)	US-PGPUB; USPAT; EPO; JPO; DERWENT; IBM_TDB	OR	OFF	2007/04/23 12:15
S12 4	20	S123 and "703".clas.	US-PGPUB; USPAT; EPO; JPO; DERWENT; IBM_TDB	OR	OFF	2007/04/23 13:02
S12 5	54	"detail drawing" and cad	US-PGPUB; USPAT; EPO; JPO; DERWENT; IBM_TDB	OR	OFF	2007/04/23 13:03
S12 6	10	("detail drawing") same cad	US-PGPUB; USPAT; EPO; JPO; DERWENT; IBM_TDB	OR	OFF	2007/04/23 15:21
S12 7	123	("detail drawing") same display	US-PGPUB; USPAT; EPO; JPO; DERWENT; IBM_TDB	OR	OFF	2007/04/23 15:21
S12 8	2	S127 and "715".clas.	US-PGPUB; USPAT; EPO; JPO; DERWENT; IBM_TDB	OR	OFF	2007/04/23 15:21
S12 9	0	S127 and "703".clas.	US-PGPUB; USPAT; EPO; JPO; DERWENT; IBM_TDB	OR	OFF	2007/04/23 15:21
S13 0	22	S127 and "345".clas.	US-PGPUB; USPAT; EPO; JPO; DERWENT; IBM_TDB	OR	OFF	2007/04/23 15:21

## **EAST Search History**

			T.,	T	Γ	T = = = = = = = = = = = = = = = = = = =
S13 1	0	(detail\$drawing) same cad	US-PGPUB; USPAT; EPO; JPO; DERWENT; IBM_TDB	OR	OFF	2007/04/23 15:21
S13 2	0	(detail\$drawing)	US-PGPUB; USPAT; EPO; JPO; DERWENT; IBM_TDB	OR	OFF	2007/04/23 15:21
S13 3	0	(detail\$1drawing)	US-PGPUB; USPAT; EPO; JPO; DERWENT; IBM_TDB	OR	OFF	2007/04/23 15:22
S13 4	6644	("detail drawing")	US-PGPUB; USPAT; EPO; JPO; DERWENT; IBM_TDB	OR	OFF	2007/04/23 15:22
S13 5	25	S134 and "715".clas.	US-PGPUB; USPAT; EPO; JPO; DERWENT; IBM_TDB	OR	OFF	2007/04/24 09:47
S13 6	509	grunert.in.	US-PGPUB; USPAT; EPO; JPO; DERWENT; IBM_TDB	OR	OFF	2007/04/24 09:47
S13 7	3	grunert.in. and microcontroller	US-PGPUB; USPAT; EPO; JPO; DERWENT; IBM_TDB	OR	OFF	2007/04/24 09:52
S13 8	2	"5903718".pn.	US-PGPUB; USPAT; EPO; JPO; DERWENT; IBM_TDB	OR	OFF	2007/04/24 13:15